

80V Dual-drive Three-wheel Counterbalance Forklift 1000kg





ler's grow together

- Lightweighted and compact size for smooth operation in extremely tight spaces
- Overhead guard height (h6) < 2000mm to work on mezzanines and across floors
- Dual drive motors and three-wheel design deliver sensitive steering and great maneuverability
- Large legroom of 464mm and comfortable seat with armrest for operator comfort
- 80V Li-ion battery and PMSM technology for high efficiency and performance
- Automatic parking brake and turn speed control for safe operation

-	-
-	7

Manufacturer			EP
Model designation			TCL101
Drive			Electric
Load capacity	Q	kg	1000
Load center distance	С	mm	500
Service weight		kg	1950
Retracted mast height	h1	mm	1990
Lift height	h3	mm	3000
Height, mast extended	h4	mm	3919
Length to face of forks	12	mm	1684
Overall width	b1/b2	mm	1020
Fork dimensions	s/e/l	mm	35X100X920
Turning radius	Wa	mm	1422
Travel speed, laden/unladen		km/h	11/13
Lifting speed, laden/unladen		m/s	280/350
Lowering speed, laden/unladen		m/s	350/350
Max. gradeability, laden/unladen		%	13/15
Drive motor rating S2 60 min		kW	2.0X2
Battery voltage/nominal capacity		V/Ah	80V/50Ah

■ FEATURE

Compact size with an ample legroom

With its service weight less than 2 tons, compact size, and overhead guard height (h6) < 2000mm, the TCL101 is ideal for mezzanines and cargo lifts usage and in narrow spaces like intensive warehousing and HGVs. To fits the smallest of spaces, it also provides optional folding forks for increased versatility.

Despite its compactness, the TCL101 prioritizes operator comfort with an ergonomic design, providing an ample legroom of 464mm for a comfortable operating experience.



Dual drive motors for high agility and performance

The dual drive motors give the TCL101 sensitive steering and the 3-wheel design allows it to turn on the spot. Both contribute to its smaller turning radius of 1422mm and offers great maneuverability in crowded environments. With a top speed of 13km/h, the truck can move pallets quickly and ensures working efficiency.



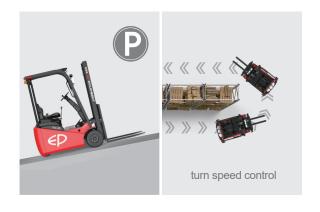
80V Li-ion battery and PMSM technology for improved efficiency and runtime

Equipped with 80V Li-ion battery and integrated charger as standard, the TCL101 supports opportunity charging with no maintenance. Additionally, the TCL101 employs advanced permanent magnet synchronous motor (PMSM) technology and can achieve 10-15% energy savings and extend runtime by 10% compared to conventional motors.



Automatic parking brake and turn speed control for safe operation

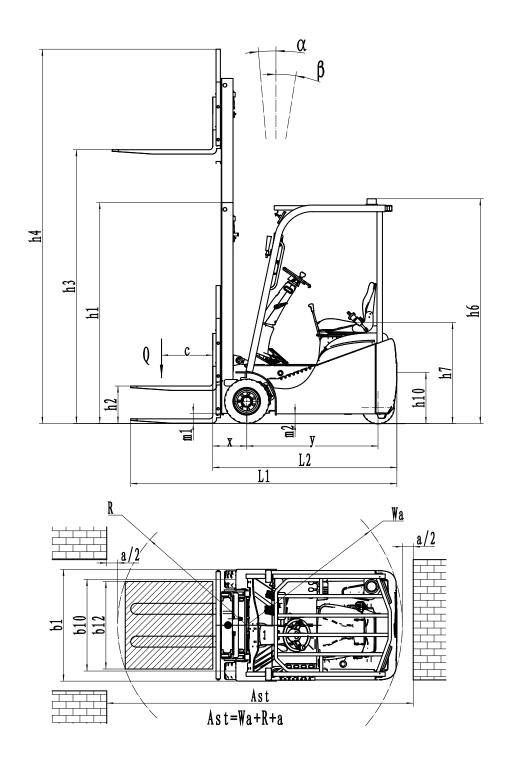
The TCL101 features an automatic parking brake which can protect the forklift from accidentally rolling back when parked on a slope. It's also equipped with turn speed control as standard for operation safety and stability even in the tightest of corners.



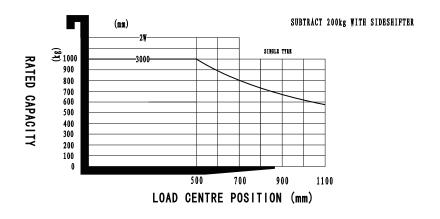
80V Dual-drive Three-wheel Counterbalance Forklift 1000kg TCL101

1.1 Manufacturer
1.3 Drive Electric
1.8 Load distance, centre of drive axie to fork x mm 310 1.9 Wheelbase y mm 1200 2.1 Service weight kg 1950 2.2 Axie loading, laden front/rear kg 2585/365 2.3 Axie loading, unladen front/rear kg 910/1040 3.1 Tyre type Solid rubber 3.2 Tyre size, front 16X6-8 3.3 Tyre size, rear 3.5-5 3.5 Wheels, number front/rear (x=drive wheels) mm 2Xi2 3.6 Tread width, front bio mm 838 3.7 Tread width, front bii mm 208 4.1 Tilt of mast/fork carriage forward/backward α/β ° 6/6 4.2 Retracted mast height hi mm 1990 4.3 Free lift hi mm 3000 4.5 Height, mast extended hi mm 3919 4.7 Height of overhead guard (cabin) hi mm 1960 4.8 Seat height/standing height hi mm 483 4.10 Overall length hi mm 483 4.21 Overall length hi mm 1684 4.22 Fork dimensions s×e×I mm 35X100X920 4.23 A,B Fork carriage class/type A, B 2A 4.24 Fork carriage width bi mm 960 4.31 Ground clearance, laden, below mast mi mm 93
1.8 Load distance, centre of drive axie to fork x mm 310 1.9 Wheelbase y mm 1200 2.1 Service weight kg 1950 2.2 Axie loading, laden front/rear kg 2585/365 2.3 Axie loading, unladen front/rear kg 910/1040 3.1 Tyre type Solid rubber 3.2 Tyre size, front 16X6-8 3.3 Tyre size, rear 3.5-5 3.5 Wheels, number front/rear (x=drive wheels) mm 2Xi2 3.6 Tread width, front bio mm 838 3.7 Tread width, front bii mm 208 4.1 Tilt of mast/fork carriage forward/backward α/β ° 6/6 4.2 Retracted mast height hi mm 1990 4.3 Free lift hi mm 3000 4.5 Height, mast extended hi mm 3919 4.7 Height of overhead guard (cabin) hi mm 1960 4.8 Seat height/standing height hi mm 483 4.10 Overall length hi mm 483 4.21 Overall length hi mm 1684 4.22 Fork dimensions s×e×I mm 35X100X920 4.23 A,B Fork carriage class/type A, B 2A 4.24 Fork carriage width bi mm 960 4.31 Ground clearance, laden, below mast mi mm 93
1.8 Load distance, centre of drive axie to fork x mm 310 1.9 Wheelbase y mm 1200 2.1 Service weight kg 1950 2.2 Axie loading, laden front/rear kg 2585/365 2.3 Axie loading, unladen front/rear kg 910/1040 3.1 Tyre type Solid rubber 3.2 Tyre size, front 16X6-8 3.3 Tyre size, rear 3.5-5 3.5 Wheels, number front/rear (x=drive wheels) mm 2Xi2 3.6 Tread width, front bio mm 838 3.7 Tread width, front bii mm 208 4.1 Tilt of mast/fork carriage forward/backward α/β ° 6/6 4.2 Retracted mast height hi mm 1990 4.3 Free lift hi mm 3000 4.5 Height, mast extended hi mm 3919 4.7 Height of overhead guard (cabin) hi mm 1960 4.8 Seat height/standing height hi mm 483 4.10 Overall length hi mm 483 4.21 Overall length hi mm 1684 4.22 Fork dimensions s×e×I mm 35X100X920 4.23 A,B Fork carriage class/type A, B 2A 4.24 Fork carriage width bi mm 960 4.31 Ground clearance, laden, below mast mi mm 93
1.8 Load distance, centre of drive axie to fork x mm 310 1.9 Wheelbase y mm 1200 2.1 Service weight kg 1950 2.2 Axie loading, laden front/rear kg 2585/365 2.3 Axie loading, unladen front/rear kg 910/1040 3.1 Tyre type Solid rubber 3.2 Tyre size, front 16X6-8 3.3 Tyre size, rear 3.5-5 3.5 Wheels, number front/rear (x=drive wheels) mm 2Xi2 3.6 Tread width, front bio mm 838 3.7 Tread width, front bii mm 208 4.1 Tilt of mast/fork carriage forward/backward α/β ° 6/6 4.2 Retracted mast height hi mm 1990 4.3 Free lift hi mm 3000 4.5 Height, mast extended hi mm 3919 4.7 Height of overhead guard (cabin) hi mm 1960 4.8 Seat height/standing height hi mm 483 4.10 Overall length hi mm 483 4.21 Overall length hi mm 1684 4.22 Fork dimensions s×e×I mm 35X100X920 4.23 A,B Fork carriage class/type A, B 2A 4.24 Fork carriage width bi mm 960 4.31 Ground clearance, laden, below mast mi mm 93
1.8 Load distance, centre of drive axie to fork x mm 310 1.9 Wheelbase y mm 1200 2.1 Service weight kg 1950 2.2 Axie loading, laden front/rear kg 2585/365 2.3 Axie loading, unladen front/rear kg 910/1040 3.1 Tyre type Solid rubber 3.2 Tyre size, front 16X6-8 3.3 Tyre size, rear 3.5-5 3.5 Wheels, number front/rear (x=drive wheels) mm 2Xi2 3.6 Tread width, front bio mm 838 3.7 Tread width, front bii mm 208 4.1 Tilt of mast/fork carriage forward/backward α/β ° 6/6 4.2 Retracted mast height hi mm 1990 4.3 Free lift hi mm 3000 4.5 Height, mast extended hi mm 3919 4.7 Height of overhead guard (cabin) hi mm 1960 4.8 Seat height/standing height hi mm 483 4.10 Overall length hi mm 483 4.21 Overall length hi mm 1684 4.22 Fork dimensions s×e×I mm 35X100X920 4.23 A,B Fork carriage class/type A, B 2A 4.24 Fork carriage width bi mm 960 4.31 Ground clearance, laden, below mast mi mm 93
2.1 Service weight
2.2 Axie loading, laden front/rear kg 2585/365
Solid rubber Solid rubber Solid rubber Solid rubber 16X6-8 3.2 Tyre size, front 3.5-5 3.5 Wheels, number front/rear (x=drive wheels) mm 2X/2 3.6 Tread width, front b ₁₀ mm 838 3.7 Tread width, rear b ₁₁ mm 208 4.1 Tilt of mast/fork carriage forward/backward α/β ° 6/6 4.2 Retracted mast height h ₁₁ mm 1990 4.3 Free lift h ₁₂ mm 120 4.4 Lift height h ₁₃ mm 3000 4.5 Height, mast extended h ₁₄ mm 3919 4.7 Height of overhead guard (cabin) h ₁₆ mm 1960 4.8 Seat height/standing height h ₁₇ mm 925 4.12 Tow coupling height h ₁₆ mm 483 4.19 Overall length h ₁₆ mm 483 4.20 Length to face of forks h ₁₆ mm 1684 4.21 Overall width h ₁₆ mm 1684 4.22 Fork dimensions sxex mm 35X100X920 4.23 A,B Fork carriage class/type A, B 2A 4.24 Fork carriage width h ₁₆ mm 960 4.31 Ground clearance, laden, below mast m ₁ mm 93
Solid rubber Solid rubber Solid rubber Solid rubber 16X6-8 3.2 Tyre size, front 3.5-5 3.5 Wheels, number front/rear (x=drive wheels) mm 2X/2 3.6 Tread width, front b ₁₀ mm 838 3.7 Tread width, rear b ₁₁ mm 208 4.1 Tilt of mast/fork carriage forward/backward α/β ° 6/6 4.2 Retracted mast height h ₁₁ mm 1990 4.3 Free lift h ₁₂ mm 120 4.4 Lift height h ₁₃ mm 3000 4.5 Height, mast extended h ₁₄ mm 3919 4.7 Height of overhead guard (cabin) h ₁₆ mm 1960 4.8 Seat height/standing height h ₁₇ mm 925 4.12 Tow coupling height h ₁₆ mm 483 4.19 Overall length h ₁₆ mm 483 4.20 Length to face of forks h ₁₆ mm 1684 4.21 Overall width h ₁₆ mm 1684 4.22 Fork dimensions sxex mm 35X100X920 4.23 A,B Fork carriage class/type A, B 2A 4.24 Fork carriage width h ₁₆ mm 960 4.31 Ground clearance, laden, below mast m ₁ mm 93
3.2 Tyre size, front 16X6-8
3.3 Tyre size, rear 3.5-5
3.7 Tread width, rear b ₁₁ mm 208
3.7 Tread width, rear b ₁₁ mm 208
3.7 Tread width, rear b ₁₁ mm 208
4.1 Tilt of mast/fork carriage forward/backward α/β ° 6/6 4.2 Retracted mast height h ₁ mm 1990 4.3 Free lift h ₂ mm 120 4.4 Lift height h ₃ mm 3000 4.5 Height, mast extended h ₄ mm 3919 4.7 Height of overhead guard (cabin) h ₆ mm 1960 4.8 Seat height/standing height h ₁₀ mm 483 4.12 Tow coupling height h ₁₀ mm 483 4.19 Overall length l ₁ mm 2604 4.20 Length to face of forks l ₂ mm 1684 4.21 Overall width b ₁ /b ₂ mm 1020 4.22 Fork dimensions s×e×l mm 35X100X920 4.23 A,B Fork carriage class/type A, B 2A 4.24 Fork carriage width b ₃ mm 960 4.31 Ground clearance, laden, below mast m ₁ mm mm 93
4.2 Retracted mast height h1 mm 1990 4.3 Free lift h2 mm 120 4.4 Lift height h3 mm 3000 4.5 Height, mast extended h4 mm 3919 4.7 Height of overhead guard (cabin) h6 mm 1960 4.8 Seat height/standing height h7 mm 925 4.12 Tow coupling height h10 mm 483 4.19 Overall length l1 mm 2604 4.20 Length to face of forks l2 mm 1684 4.21 Overall width b1/b2 mm 1020 4.22 Fork dimensions s×e×l mm 35X100X920 4.23 A,B Fork carriage class/type A, B 2A 4.24 Fork carriage width b3 mm 960 4.31 Ground clearance, laden, below mast m1 mm 93
4.3 Free lift
4.4 Lift height
4.5 Height, mast extended h4 mm 3919 4.7 Height of overhead guard (cabin) h6 mm 1960 4.8 Seat height/standing height h7 mm 925 4.12 Tow coupling height h10 mm 483 4.19 Overall length l1 mm 2604 4.20 Length to face of forks l2 mm 1684 4.21 Overall width b1/b2 mm 1020 4.22 Fork dimensions s×e×l mm 35X100X920 4.23 A,B Fork carriage class/type A, B 2A 4.24 Fork carriage width b2 mm 960 4.31 Ground clearance, laden, below mast m1 mm 93
4.7 Height of overhead guard (cabin) h ₆ mm 1960 4.8 Seat height/standing height h ₇ mm 925 4.12 Tow coupling height h ₁₀ mm 483 4.19 Overall length l ₁ mm 2604 4.20 Length to face of forks l ₂ mm 1684 4.21 Overall width b ₁ /b ₂ mm 1020 4.22 Fork dimensions s×e×l mm 35X100X920 4.23 A,B Fork carriage class/type A, B 2A 4.24 Fork carriage width b ₃ mm 960 4.31 Ground clearance, laden, below mast m ₁ mm 93
4.8 Seat height/standing height 4.12 Tow coupling height 4.19 Overall length 4.20 Length to face of forks 4.21 Overall width 4.22 Fork dimensions 4.23 A,B Fork carriage class/type A, B 4.24 Fork carriage width 4.8 Seat height/standing height h ₁₀ mm 925 mm 1684 b ₁ /b ₂ mm 1020 5×e×l mm 35X100X920 4.23 A,B Fork carriage class/type A, B 4.24 Fork carriage width b ₃ mm 960 4.31 Ground clearance, laden, below mast m ₁ mm 93
4.12 Tow coupling height h ₁₀ mm 483 4.19 Overall length l ₁ mm 2604 4.20 Length to face of forks l ₂ mm 1684 4.21 Overall width b ₁ /b ₂ mm 1020 4.22 Fork dimensions s×e×l mm 35X100X920 4.23 A,B Fork carriage class/type A, B 2A 4.24 Fork carriage width b ₃ mm 960 4.31 Ground clearance, laden, below mast m ₁ mm 93
4.19 Overall length I1 mm 2604 4.20 Length to face of forks I2 mm 1684 4.21 Overall width b1/b2 mm 1020 4.22 Fork dimensions s×e×l mm 35X100X920 4.23 A,B Fork carriage class/type A, B 2A 4.24 Fork carriage width b3 mm 960 4.31 Ground clearance, laden, below mast m1 mm 93
4.22 Fork dimensions s×e×l mm 35X100X920 4.23 A,B Fork carriage class/type A, B 2A 4.24 Fork carriage width b₃ mm 960 4.31 Ground clearance, laden, below mast m₁ mm 93
4.22 Fork dimensions s×e×l mm 35X100X920 4.23 A,B Fork carriage class/type A, B 2A 4.24 Fork carriage width b₃ mm 960 4.31 Ground clearance, laden, below mast m₁ mm 93
4.22 Fork dimensions s×e×l mm 35X100X920 4.23 A,B Fork carriage class/type A, B 2A 4.24 Fork carriage width b₃ mm 960 4.31 Ground clearance, laden, below mast m₁ mm 93
4.23 A,B Fork carriage class/type A, B 2A 4.24 Fork carriage width b ₃ mm 960 4.31 Ground clearance, laden, below mast m ₁ mm 93
4.24 Fork carriage width b3 mm 960 4.31 Ground clearance, laden, below mast m1 mm 93
4.31 Ground clearance, laden, below mast m ₁ mm 93
400 0 0 1 1 1 1 1 1 1 1 1 1 1 1 1 1 1 1
4.32 Ground clearance, center of wheelbase m ₂ mm 89
4.34.1 Aisle width for pallets 1000×1200 crossways Ast mm 3063
4.34.2 Aisle width for pallets 800×1200 lengthways Ast mm 3184
4.35 Turning radius Wa mm 1422
5.1 Travel speed, laden/unladen km/h 11/13
5.2 Lifting speed, laden/unladen m/s 280/350 5.3 Lowering speed, laden/unladen m/s 350/350 5.8 Max. gradeability, laden/unladen % 13/15 5.10 Service brake Electromagnetic
5.3 Lowering speed, laden/unladen m/s 350/350
5.8 Max. gradeability, laden/unladen % 13/15
5.10 Service brake Electromagnetic
5.11 Parking brake Electromagnetic
6.1 Drive motor rating S2 60 min kW 2.0X2
6.2 Lift motor rating at S3 15% kW 7
6.4 Battery voltage/nominal capacity V/Ah 80V/50Ah
6.2 Lift motor rating at S3 15% kW 7 6.4 Battery voltage/nominal capacity V/Ah 80V/50Ah 6.5 Battery weight kg 65
10.5 Steering design Hydraulic
10.7 Sound pressure level at the driver's ear dB(A) 68

If there are improvements of technical parameters or configurations, no further notice will be given. The diagram shown may contain non-standard configurations.



RATED CAPACITIES AND LOAD CENTERES GRAPH



Mast Option

		Height, Mast			Height,Free lift(h2)	
Mast types	Lift height (h3)	Height, mast lowered(h1)	Height, mast extended(h4)		No	With backrest
			No backrest	With backrest	backrest	With backlest
	mm	mm	mm	mm	mm	mm
	2500	1811	-	3408	-	-
2-Standard Mast	2700	1911	-	3608	-	-
	3000	2061	-	3908	-	-
	3300	2211	-	4211	-	-

Option

Optional items	TCL101		
Fork dimension	●600*600, 2A、100*35*920●600*600, 2A、100*35*750 ○600*600, 2A、100*35*1070○900*600, 2A、100*40*1150 ○900*600、2A、100*40*1220		
Front wheel material	∘Normal solid∘Non-marking solid		
Rear wheel material	∘Normal solid∘Non-marking solid		
Battery capacity	●80V50Ah○80V100Ah		
Charger	●80V-35A Single-phase built-in charger		
Battery display indicator (BDI)	●With hourmeter		
Seat type	●Regular+ safety belt switch ○Comfortable + safety belt switch○Suspension + safety belt switch		
Attachments	No∘Built-in sideshifter∘External shifter		
clamp interlock	∙No		
Traction pin	●Yes and not customized		
Anti-static chain	●Yes and not customized		
Front lamp	•LED		
Rear lamp	●No∘LED		
Warning lamp	●Yes and not customized		
Turn signal light	∙LED		
Blue lamp	●No○Rear○Front○Front and rear		
Area warning lamp	No∘Both side∘Both side and rear		
Rearview mirror	 One in front∘Two on sides and one in front 		
Buzzer	●Yes and not customized		
OPS system	●Yes and not customized		
USB interface	●No		
Telematics	●Yes and not customized		
Speed reduction for elevated mast- Australian standard	No∘Only for Australia standard		
Turn speed control	●Yes and not customized		
Heating system during lithium battery charging	 No∘Yes and not customized 		
Operator identification device	∘Card reader		
Lifting electronic limit	●No		
Hydraulic control	●Mechanical lever		
Rear armrest horn	●No		
Cabin	•No		
Overhead guard	●Yes and not customized		
Note: •Standard Optional - Inconformity			