

- High travelling and lifting speed and strong gradeability for maximum efficiency
- 150mm ground clearance and big tyres to work on all surfaces
- Improved key components: mast, lights, seat, display and controls



Manufacturer			EP	EP	EP
Model designation			EFL302X5	EFL352X5	EFL382X5
Drive			Electric	Electric	Electric
Load capacity	Q	kg	3000	3500	3800
Load center distance	С	mm	500	500	500
Service weight		kg	4820	5020	5350
Retracted mast height	h1	mm	2070	2070	2160
Lift height	h3	mm	3000	3000	3000
Height, mast extended	h4	mm	4130	4130	4095
Length to face of forks	12	mm	2706	2740	2775
Overall width	b1/b2	mm	1230	1230	1250
Fork dimensions	s×e×l	mm	45×122×1070	50×122×1070	50×122×1070
Turning radius	Wa	mm	2458	2484	2516
Travel speed, laden/unladen		km/h	16/17	16/17	15/16
Lifting speed, laden/unladen		m/s	0.45/0.55	0.36/0.55	0.43/0.52
Lowering speed, laden/unladen		m/s	0.5/0.44	0.54/0.44	0.5/0.4
Max. gradeability, laden/unladen		%	20/25	18/25	16/20
Drive motor rating S2 60 min		kW	16	16	16
Battery voltage/nominal capacity		V/Ah	80V280AH	80V280AH	80V280AH

Modular Li-ion battery design for maximum flexibility

The X5 series features a modular Li-ion battery design and offers one standard lithium battery module of 280Ah. The truck can accommodate up to two battery modules and through pairwise combination, you can get one more battery capacity 560Ah. This allows for flexibly adjusting battery capacities to meet different application requirements from light to heavy duties.



Optimize stock management

Modular battery design enables offering medium to high battery capacities in one truck to fit various endurance demands. This helps dealers reduce fixed assets, manage stockpile effectively and respond quickly to different users needs by simply installing the second battery module.




Longer endurance in peak season

The user needs in terms of daily usage of the truck may change over the years or there may be a peak during harvesting or on a specific season. The modular battery system makes it easy to retrofit an additional battery, providing additional sales or short-term rental opportunities.



Ensure uninterrupted operation

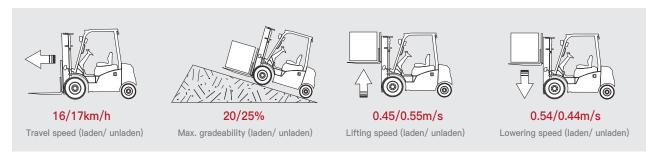
Double batteries mean double guarantee. When one battery is down, another one can seamlessly power the X5 truck, minimizing downtime risks associated with battery and ensuring continuous, smooth handling operation.



■ FEATURE

High performance for productivity boost

The X5 series demonstrates high performance comparable to EFL303S to enhance goods turnover efficiency.



Lithium technology with opportunity charging

The X5 series is designed around the advantages of lithium technology and meets the requirements of sustainable development. It supports opportunity charging and zero maintenance to minimize downtime.



Higher ground clearance for all terrain challenges

The X5 series provides higher ground clearance of 150mm and big tyres, protecting the forklift from getting stuck on ramps, potholes and mud. It's a workhorse to handle loads on all terrains.



Improved components for easy, safe and comfortable operation

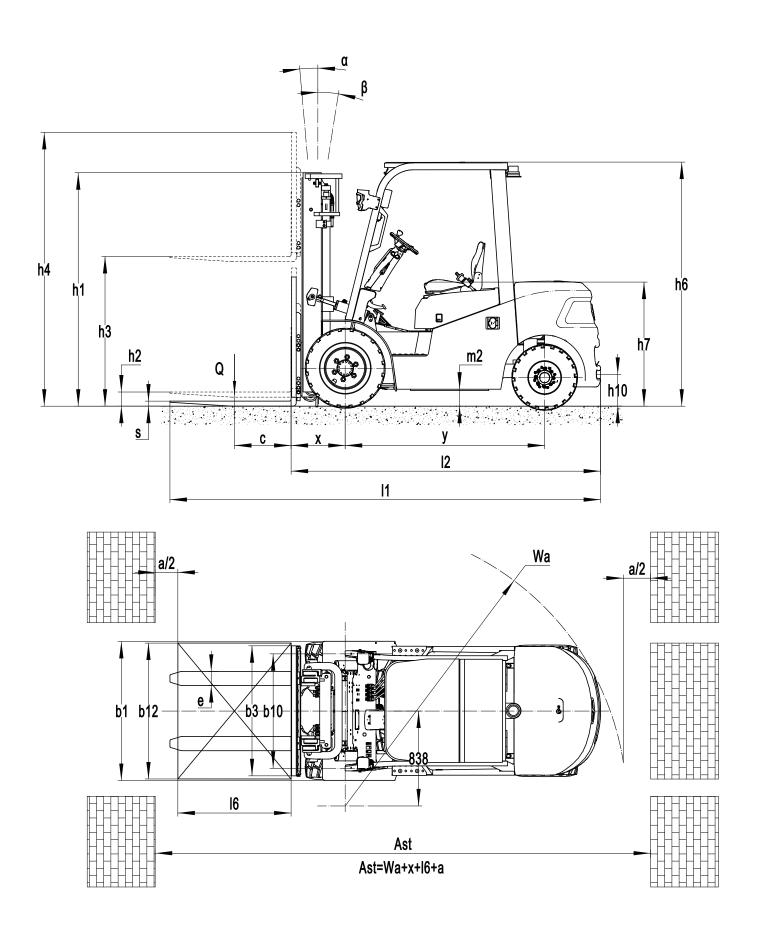
The X5 series is equipped with improved components such as the new triplex mast with high visibility, the new seat with armrest, the new LED front lights, the wider brake pedal and the large LED display.



Electric Counterbalance Forklift Truck 3000-3800kg EFL302X5,352X5,382X5

	1.1	Manufacturer			EP	EP	EP
	1.2	Model designation			EFL302X5	EFL352X5	EFL382X5
ark	1.3	Drive			Electric	Electric	Electric
Distinguishing 1		Operator type			Seated	Seated	Seated
		Load capacity	Q	ka	3000	3500	3800
		Load center distance		kg	500	500	500
	1.8		С	mm	481	486	486
	1.9	Load distance, centre of drive axle to fork Wheelbase	X	mm	1760	1760	1760
	2.1	Service weight	У	mm	4820	5020	5350
ght		•		kg			7910/1240
weight	2.2	Axle loading, laden front/rear		kg	6510/1310	7290/1230	
	2.3	Axle loading, unladen front/rear		kg	1835/2985	1810/3210	1950/3400
	3.1	Tyre type			Pneumatic	Pneumatic	Solid rubber
T yres/chassis	3.2	Tyre size, front			28X9-15-14PR	28X9-15-14PR	250-15
/cha	3.3	Tyre size, rear			6.50-10-10PR	6.50-10-10PR	6.50-10
yres	3.5	Wheels, number front/rear (x=drive wheels)		mm	2x/ 2	2x/ 2	2x/ 2
	3.6	Tread width, front	b10	mm	1010	1010	1010
	3.7	Tread width, rear	bii	mm	980	980	980
	4.1	Tilt of mast/fork carriage forward/backward	α/β	۰	6/ 10	6/ 10	6/ 10
_	4.2	Retracted mast height	hı	mm	2070	2070	2160
	4.3	Free lift	h ₂	mm	130	130	120
	4.4	Lift height	h₃	mm	3000	3000	3000
	4.5	Height, mast extended	h ₄	mm	4130	4130	4095
	4.7	Height of overhead guard (cabin)	h₅	mm	2160	2160	2160
	4.8	Seat height/standing height	h ₇	mm	1095	1095	1095
	4.12	Tow coupling height	hıo	mm	280	280	280
ions	4.19	Overall length	h	mm	3776	3810	3845
Dimensions	4.20	Length to face of forks	Ь	mm	2706	2740	2775
툽	4.21	Overall width	b_1/b_2	mm	1230	1230	1250
	4.22	Fork dimensions	s×e×l	mm	45×122×1070	50×122×1070	50×122×1070
	4.23	A,B Fork carriage class/type A, B			3A	3A	3A
	4.24	Fork carriage width	b ₃	mm	1100	1100	1100
	4.31	Ground clearance, laden, below mast	m ₁	mm	120	120	120
	4.32	Ground clearance, center of wheelbase	m_2	mm	150	150	150
	4.34.1	Aisle width for pallets 1000×1200 crossways	Ast	mm	4139	4170	4202
	4.34.2	Aisle width for pallets 800×1200 lengthways	Ast	mm	4339	4370	4422
	4.35	Turning radius	Wa	mm	2458	2484	2516
	5.1	Travel speed, laden/unladen		km/h	16/17	16/17	15/16
data	5.2	Lifting speed, laden/unladen		m/s	0.45/0.55	0.36/0.55	0.43/0.52
Performance data	5.3	Lowering speed, laden/unladen		m/s	0.5/0.44	0.54/0.44	0.5/0.4
orma	5.8	Max. gradeability, laden/unladen		%	20/25	18/25	16/20
Perf	5.10	Service brake			Hydraulic	Hydraulic	Hydraulic
	5.11	Parking brake			Mechanical	Mechanical	Mechanical
o.	6.1	Drive motor rating S2 60 min		kW	16	16	16
engine	6.2	Lift motor rating at S3 15%		kW	24	24	24
	6.4	Battery voltage/nominal capacity		V/Ah	80V280AH	80V280AH	80V280AH
mechanism	8.1	Type of drive control			AC	AC	AC
data	10.5	Steering design			Hydraulic	Hydraulic	Hydraulic
- 100	10.7	Sound pressure level at the driver's ear		dB(A)	< 74	< 74	< 74

If there are improvements of technical parameters or configurations, no further notice will be given. The diagram shown may contain non-standard configurations.



Mast Option

EFL302X5,352X5

			Height, Mast	Height,Free lift(h2)		
Mast types	Lift height (h3)	Height, mast lowered(h1)	Height, mast e	extended(h4)	No	With shelving
			No shelving	With shelving	shelving	
	mm	mm	mm	mm	mm	mm
	2700	1910	3425	3830	130	130
	3000	2070	3725	4130	130	130
	3300	2210	4025	4430	130	130
2-Standard Mast	3500	2310	4225	4630	130	130
2-Standard Mast	3600	2360	4325	4730	130	130
	4000	2610	4725	5130	130	130
	4300	2760	5025	5430	130	130
	4500	2860	5225	5630	130	130
	3000	2040	3770	4175	1350	945
2-Free Mast	3300	2190	4070	4475	1500	1095
	3600	2340	4370	4775	1650	1245
	4300	2080	5030	5435	1390	985
	4500	2160	5270	5675	1470	1065
3-Free Mast	4800	2265	5530	5935	1575	1170
	5000	2350	5720	6125	1660	1255
	5500	2600	6220	6625	1910	1505
	6000	2850	6720	7125	2160	1755

EFL382X5

	Lift height (h3)		Height, Mast	Height,Free lift(h2)		
Mast types		Height, mast lowered(h1)	Height, mast e	xtended(h4)	No shelving	With shelving
			No shelving	With shelving		
	mm	mm	mm	mm	mm	mm
	3000	2160	3630	4095	120	120
	3300	2310	3930	4395	120	120
	3500	2410	4130	4595	120	120
2 Standard Most	3600	2460	4230	4695	120	120
2-Standard Mast	3700	2510	4330	4795	120	120
	4000	2710	4630	5095	120	120
	4300	2860	4930	5395	120	120
	4500	2960	5130	5595	120	120

Option:

Optional items	EFL302X5	EFL352X5	EFL382X5			
Fork dimension	•122*45*1070°122*45*1150 °122*45*1220°122*45*1370 °122*45*1520°122*45*1600 °122*45*1700°122*45*1820 °122*45*2000°122*45*2200 °122*45*2400	•122*50*1070°122*50*1150 °122*50*1220°122*50*1370 °122*50*1520°122*50*1600 °122*50*1700°122*50*1820 °122*50*2000°122*50*2200 °122*50*2420	•122*50*1070°122*50*1150 °122*50*1220°122*50*1370 °122*50*1520°122*50*1600 °122*50*1700°122*50*1820 °122*50*2000°122*50*2200 °122*50*2420			
Front wheel material	∘Pneumatic∘Normal solid ∘Traceless solid	∘Pneumatic∘Normal solid ∘Traceless solid	∘Normal solid ∘Traceless solid			
Rear wheel material	∘Pneumatic∘Normal solid ∘Traceless solid	∘Pneumatic∘Normal solid ∘Traceless solid	∘Normal solid ∘Traceless solid			
Battery capacity	●80V280AH○80V280AH*2	●80V280AH○80V280AH*2	●80V280AH○80V280AH*2			
Charger	∘80V60A External∘80V100A External ∘80V150A External∘80V200A External	∘80V60A External∘80V100A External ∘80V150A External∘80V200A External	∘80V60A External∘80V100A External ∘80V150A External∘80V200A External			
Battery display indicator (BDI)	●With hourmeter (Bluetooth) without PSE	●With hourmeter (Bluetooth) without PSE	●With time (Bluetooth) without PSE			
Seat type	∘Comfortable + safety belt switch ∘Seat with armrest with safety belt swich	○Comfortable + safety belt switch ○Seat with armrest with safety belt swich	∘Comfortable + safety belt switch ∘Seat with armrest with safety belt swich			
Attachments	∘Built-in sideshifter∘External shifter ∘Fork positioner with sideshift	∘Built-in sideshifter∘External shifter ∘Fork positioner with sideshift	∘Built-in sideshifter∘External shifter ∘Fork positioner with sideshift			
clamp interlock	∙No	●No	∙No			
Traction pin	●Yes and not customized	●Yes and not customized	●Yes and not customized			
Anti-static chain	●Yes and not customized	●Yes and not customized	●Yes and not customized			
Front lamp	∙LED	∙LED	∙LED			
Rear lamp	•No∘LED	•No∘LED	•No∘LED			
Warning lamp	●Yes and not customized	●Yes and not customized	●Yes and not customized			
Turn signal light	●LED	∙LED	∙LED			
Blue lamp	●No○Rear○Front and rear	No∘Rear∘Front and rear	No∘Rear∘Front and rear			
Area warning lamp	●No○Both side○Both side and rear	No∘Both side∘Both side and rear	No∘Both side∘Both side and rear			
Rearview mirror	●One on the front Two on sides oTwo on sides and one on the front	●One on the front on sides on two on sides and one on the front	One on the front or on sides Two on sides and one on the front			
Buzzer	●Yes and not customized	●Yes and not customized	●Yes and not customized			
OPS system	●Yes and not customized	●Yes and not customized	●Yes and not customized			
USB interface	●Yes and not customized	●Yes and not customized	●Yes and not customized			
Telematics	●Yes and not customized○No	●Yes and not customized○No	●Yes and not customized○No			
Heating system during lithium battery charging	No∘Yes and not customized	No∘Yes and not customized	No∘Yes and not customized			
Operator identification device	No∘Swipe card device	●No∘Swipe card device	No∘Swipe card device			
Lifting electronic limit	●No⊙Yes and not customized	No∘Yes and not customized	No∘Yes and not customized			
Hydraulic control	●Mechanical lever	●Mechanical lever	●Mechanical lever			
Rear armrest horn	●Yes and not customized	●Yes and not customized	●Yes and not customized			
Cabin	∙No	●No	∙No			
Overhead guard	●With stalinite○No	●With stalinite○No	●With stalinite○No			
Note: ●Standard ○ Optional - Inconformity						