

- Improved travel speed maximizing transport efficiency
- Great ergonomic design with spacious legroom, adjustable steering wheel and comfortable bucket seat
- 80V Li-lon battery grant efficiency, long autonomy and opportunity charging
- Joystick option available for fatigue-free operation
- Multi battery chargers fulfilling different needs

Manufacturer			EF
Model designation	•		CPD50L1
Drive			Electric
Load capacity	Q	kg	5000
Load center distance	С	mm	500
Service weight		kg	7000
Height, mast lowered	h1	mm	2230
Lift height	h3	mm	3000
Height, mast extended	h4	mm	4175
Length to face of forks	12	mm	2900
Overall width	b1/b2	mm	1550
Fork dimensions	s/e/l	mm	55x150x1070
Turning radius	Wa	mm	2675
Travel speed, laden/unladen		km/h	16/18
Lifting speed, laden/unladen		m/s	0.3/0.46
Lowering speed, laden/unladen		m/s	0.45/0.51

kW

V/Ah

Max. gradeability, laden/unladen

Drive motor rating S2 60 min

Battery voltage/nominal capacity

15/20

18

80/560

CE

#### ■ New appearance combining both practical and aesthetics design


The new design of the CPD50L1 reflects both practicality and beauty. The internal lay-out has been optimized, resulting in shorter l2 of 2900mm and a tighter turning radius of 2675mm. The compact size makes it easy to maneuver in confined spaces.

The bolted overhead guard offers maximum flexibility for retrofit or replacement and the height of 2250mm combined with triplex 4,5 meters elevation allows for goods transportation in standard containers.









### Different lithium battery capacity options to meet different needs

The CPD50L1 offers two lithium battery options, 80V/560Ah and 80V/690Ah, to meet regular and intensive applications. It is designed around the advantages of lithium technology - opportunity charging, zero maintenance, zero carbon emissions and zero gas emissions during charging, which contributes to convenient and sustainable operation. The practical IP65 external plug provide charging convenience without the need to open the cover.



## Fast travel speed for maximum efficiency

Compared to the classic CPD50F8, the travel speed of the CPD50L1 is improved to 16/18km/h, speeding up warehouse turnover and increase transport efficiency.



#### Joystick option for fatigue-free operation

The CPD50L1 can be fitted with hydraulic joystick controls instead of mechanical levers. Positioned at the end of the armrest, fingertip operation is possible, improving the operator ergonomics with the following controls: all fork hydraulic control including the 4th way, driving direction (F-N-B), horn, emergency stop button.



#### Market-proven components and optimized lay-out

The CPD50L1 inherits mature components, such as drive unit, motors, controllers and mast, ensuring great reliability. The box girder structure is more rigid granting higher stability and the new hydraulic pump makes the lifting operation more precise and quiet.



#### Ergonomic seat for a comfortable experience

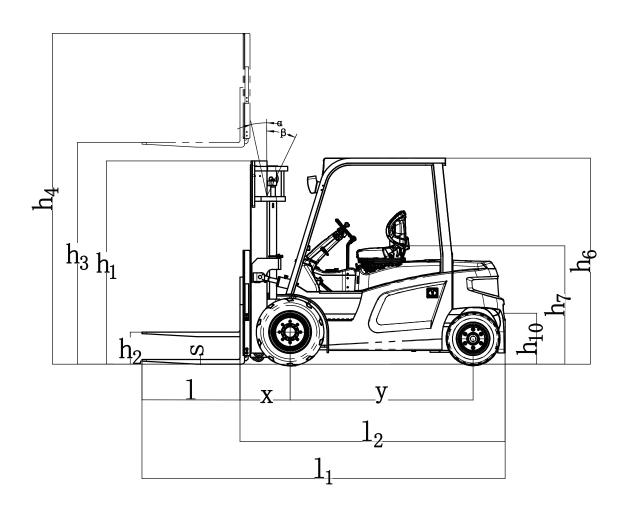
The seat height (h7) is 1208mm from the ground, lower in its category. This makes it easy for the driver to get in and out.

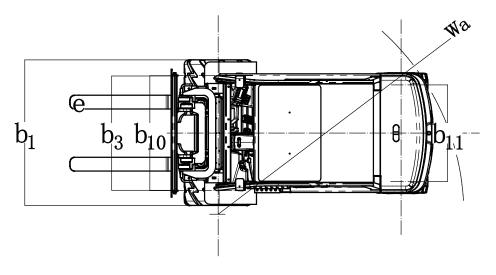


# 4-wheel Li-ion Counterbalance forklift 5000kg CPD50L1

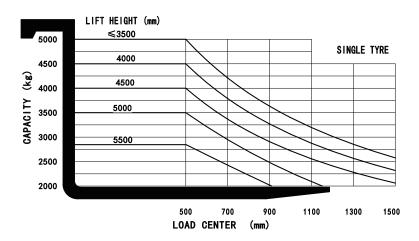
	1.1	Manufacturer			EP		
差	1.2	Model designation			CPD50L1		
Distinguishing mark	1.3	Drive			Electric		
ië	1.4	Operator type					
guis	1.5	Load capacity	Q	kg	5000		
istir	1.6	Load center distance	С	mm	500		
	1.8	Load distance, centre of drive axle to fork	x	mm	548		
	1.9	Wheelbase	у	mm	2000		
ᆵ	2.1	Service weight		kg	7000		
Service weight	2.2	Axle loading, laden front/rear		kg	10840/1160		
<i>ω &gt;</i>	2.3	Axle loading, unladen front/rear		kg	3220/3780		
	3.1	Tyre type			Solidrubber		
SSIS	3.2	Tyre size, front			28x12.5-15		
Tyres/chassis	3.3	Tyre size, rear			23X10-12		
/res/	3.5	Wheels, number front/rear (x=drive wheels)		mm	2x/2		
F	3.6	Tread width, front	b <sub>10</sub>	mm	1262		
	3.7	Tread width, rear	b11	mm	1085		
	4.1	Tilt of mast/fork carriage forward/backward	α/β	٥	6/ 10		
	4.2	Retracted mast height	hι	mm	2230		
	4.3	Free lift	h <sub>2</sub>	mm	150		
	4.4	Lift height	h₃	mm	3000		
	4.5	Height, mast extended	h <sub>4</sub>	mm	4175		
	4.7	Height of overhead guard (cabin)	h <sub>6</sub>	mm	2250		
	4.8	Seat height/standing height	h <sub>7</sub>	mm	1208		
	4.12	Tow coupling height	h10	mm	555		
Dimensions	4.19	Overall length	lı	mm	3970		
ensi	4.20	Length to face of forks	$l_2$	mm	2900		
Ē	4.21	Overall width	$b_1/b_2$	mm	1550		
	4.22	Fork dimensions	s×e×l	mm	55X150X1070		
	4.23	A,B Fork carriage class/type A, B			3A		
	4.24	Fork carriage width	b <sub>3</sub>	mm	1250		
	4.31	Ground clearance, laden, below mast	m <sub>1</sub>	mm	130		
	4.32	Ground clearance, center of wheelbase	$m_2$	mm	150		
	4.34.1	Aisle width for pallets 1000×1200 crossways	Ast	mm	4440		
	4.34.2	Aisle width for pallets 800×1200 lengthways	Ast	mm	4640		
	4.35	Turning radius	Wa	mm	2675		
	5.1	Travel speed, laden/unladen		km/h	16/18		
ata	5.2	Lifting speed, laden/unladen		m/s	0.3/0.46		
Performance data	5.3	Lowering speed, laden/unladen		m/s	0.45/ 0.51		
nan	5.6	Max. drawbar pull, laden/unladen		N	26000		
-fori	5.8	Max. gradeability, laden/unladen		%	15/20		
Pe	5.10	Service brake			Hydraulic/Mechanical		
	5.11	Parking brake		Mechanical			
line	6.1	Drive motor rating S2 60 min	18				
-e ng	6.2	Lift motor rating at S3 15%		kW	25.4		
Electric-engine	6.4	Battery voltage/nominal capacity		V/Ah	80/560		
Ε	6.5	Battery weight	396				
uo	8.1	Type of drive control AC					
Addition data	10.5						
¥	10.7	Sound pressure level at the driver's ear		dB(A)	70		

If there are improvements of technical parameters or configurations, no further notice will be given. The diagram shown may contain non-standard configurations.





#### CAPACITY CHART



## Mast Option

			Height, Mast		Height,Free lift(h2)		Load	Tilt of mast/fork carriage forward/backward		Load capacity	
	I Mast tyne I	า (กง) า	Height, mast lowered(h1)	Heigh No	t, Mast With	No backrest	With backrest	distance centre of drive axle to fork X	α	β	500mm Load center sistance Single tyre
				backrest	backrest						5.0t
	2W300	3000	2233	4175	3770	145	145	565	6	10	5000
nast	2W330	3300	2383	4475	4070	145	145	565	6	10	5000
2-standard mast	2W350	3500	2483	4675	4270	145	145	565	6	10	5000
anda	2W370	3700	2583	4875	4470	145	145	565	6	10	4800
2-st	2W400	4000	2783	5175	4770	145	145	565	6	6	4750
	2W425	4250	2908	5425	5020	145	145	565	6	6	4250
ast	2W450	4500	3033	5675	5270	145	145	565	6	6	4000
	2F271	2710	2200	3885	3480	1055	1355	565	6	10	5000
2-free mast	2F300	3000	2345	4175	3770	1200	1500	565	6	10	5000
2-fr	2F330	3300	2495	4475	4070	1350	1650	565	6	10	5000
	2F350	3500	2595	4675	4270	1450	1750	565	6	10	5000
	3F400	4000	2080	4780	5200	1230	900	578	6	6	4500
	3F435	4350	2195	5130	5550	1345	1015	578	6	6	4250
3-free mast	3F450	4500	2245	5280	5700	1395	1065	578	6	6	4000
	3F470	4700	2310	5480	5900	1460	1130	578	6	6	3750
	3F500	5000	2460	5780	6200	1610	1280	578	6	6	3500
	3F550	5500	2680	6280	6700	1830	1500	578	3	6	2850
	3F600	6000	2845	6780	7200	1995	1665	578	3	6	2200

# Option

No.	Optional items	CPD50L1
1.1	Fork dimension	∘150*55*1070∘150*55*1220∘150*55*1370∘150*55*1520∘150*55*1670∘150*55*1820
1.4	Fork carriage width	●1250mm☉Yes and can be customized
1.5	Fork carriage height	●1200mm∘Yes and can be customized
2.5	Front wheel material	●Solid∘Non-marking solid
2.6	Rear wheel material	●Solid⊙Non-marking solid
2.7	Battery capacity	●80V560AH○80V690AH
2.8	Charger	∘80V150A∙80V200A
2.9	Battery indicator	●With time
2.10	Seat type	Premium ∘ Premium + seatbelt logic switch ∘ Suspension ∘ Suspension + seatbelt logic switch
2.11	Attachments	No∘Built-in sideshifter∘External shifter∘Fork positioner
2.13	Traction pin	●Yes
3.5	Front lamp	•LED
3.6	Rear lamp	∙No∘LED
3.7	Warning lamp	∙Yes
3.8	Steering lamp	∙Yes
3.9	Blue lamp	No∘2 front∘1 rear∘2 front + 1 rear
3.10	Area warning lamp	No∘Red, 1 left + 1 right
3.11	Rearview mirror	●1 rearview mirror○Add 1 on both sides
3.12	Buzzer	∙Yes
3.17	OPS system	∙Yes
3.23	Telematics	∘No∙Yes and not customized
4.3	Cabin	No∘Basic semi-cabin∘Upgrade semi cabin∘Full cabin
4.5	Joystick	No∘Yes and not customized
4.9	Heater	No∘Yes and not customized
Note: • star	idard ∘ option — NA	