

EFL1002

10.0 T Li-ion Counterbalance Forklift Truck

- IC forklift design with li-Ion technology
- Li-Ion battery for opportunity charging & flexibility
- Multi chargers fulfilling different needs
- Market-proven components providing high durability



EP EQUIPMENT CO.,LTD www.ep-equipment.com



■ FEATURE

Li-ion technology

The EFL1002 adapts LFP Li-ion battery and there is no maintenance fee with no air filter, oil filter, engine oil or starter battery installed on the truck. Thanks to opportunity charging, this forklift can be charged at preferable time during the day without disrupting working schedules.

Thoughtful control strategy for operation safety

The EFL1002 comes with a BMS which consists of a master controller and two slave controllers, to lower the risks of truck suspension due to battery failure. When one slave controller is down, operators are able to drive the truck back to the shop for inspection and repair without calling for roadside assistance.

Multi chargers fulfilling different needs

The EFL1002 is equipped with an external three-phase charger as standard. To meet users' working shifts and conditions, dual chargers are available, which provides more flexibility and convenience.

Telematics

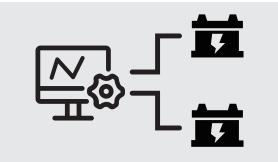
EFL1002 offers EP's latest Telematics. It provides the following features to facilitate your fleet management:

- Truck location in real-time
- Reports of truck usages and diagnosis
- Li-ion battery condition analytics

Market-proven components providing high durability

The EFL1002 features a strong chassis, which ensure a naturally long lifespan and durability.







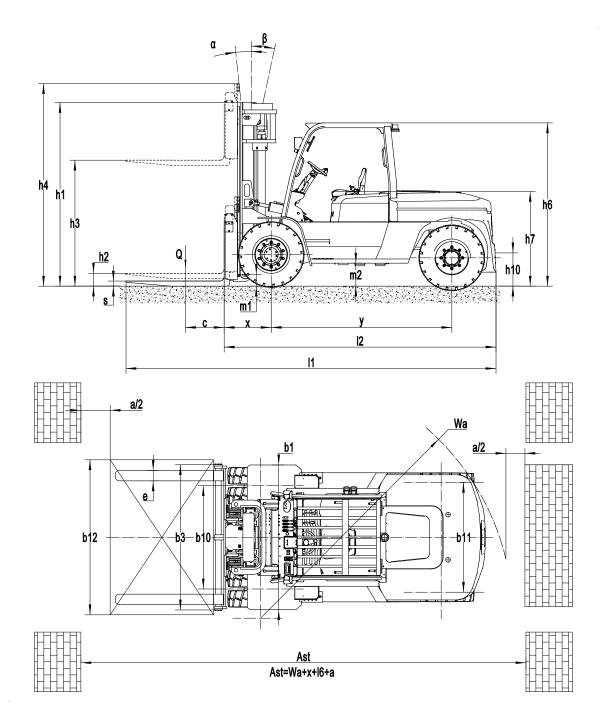




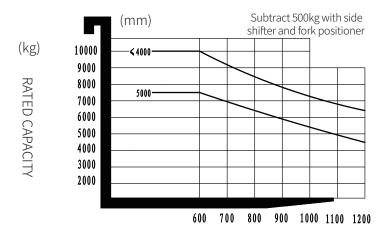
10.0 T Li-ion Counterbalance Forklift Truck **EFL1002**

		Manufacturer			EP		
Distinguishing mark	1.1	Model designation			EFL1002		
	1.3						
	1.4	Drive			Electric Seated		
	1.5	Operator type Load capacity	Q	kg	10000		
	1.6	Load capacity Load center distance	c	mm	600		
	1.8	Load distance, centre of drive axle to fork	x	mm	728		
	1.9	Wheelbase		mm	2800		
Service weight	2.1	Service weight	У		14420		
	2.1	Axle loading, laden front/rear		kg	21610/2810		
	2.2	Axle loading, unladen front/rear		kg kg	6670/7750		
	3.1				Pneumatic		
40		Tyre type					
a SSis	3.2	Tyre size, front			9.00-20-14PR		
Tyre s/chassis	3.3	Tyre size, rear			9.00-20-14PR		
Zyre (3.5	Wheels, number front/rear (x=drive wheels)	1.40	mm	4/2		
	3.6	Tread width, front	b10	mm	1600		
	3.7	Tread width, rear	b11	mm 。	1700		
	4.1	Tilt of mast/fork carriage forward/backward	α/β		6/12		
	4.2	Retracted mast height	h1	mm	2850		
	4.3	Free lift	h2	mm	200		
	4.4	Lift height	h3	mm	3000		
	4.5	Height, mast extended	h4	mm	4420		
	4.7	Height of overhead guard (cabin)	h6	mm	2560		
	4.8	Seat height/standing height	h7	mm	1450		
w	4.12	Tow coupling height	h10	mm	524		
Dimensions	4.19	Overall length	I1	mm	5730		
nen	4.20	Length to face of forks	l2	mm	4210		
喜	4.21	Overall width	b1/b2	mm	2242		
	4.22	Fork dimensions	s/e/l	mm	80X160X1520		
	4.23	A,B Fork carriage class/type A, B			5A		
	4.24	Fork carriage width	b3	mm	2210		
	4.31	Ground clearance, laden, below mast	m1	mm	190		
	4.32	Ground clearance, center of wheelbase	m2	mm	340		
	4.34.1	Aisle width for pallets 1000×1200 crossways	Ast	mm	5838		
	4.34.2	Aisle width for pallets 800×1200 lengthways	Ast	mm	6038		
	4.35	Turning radius	Wa	mm	3910		
	5.1	Travel speed, laden/unladen		km/h	13/15		
Œ	5.2	Lifting speed, laden/unladen		m/s	0.27/0.32		
	5.3	Lowering speed, laden/unladen		m/s	0.45/0.4		
Performance da	5.5	Drawbar pull, laden/unladen		N	-		
шо	5.6	Max. drawbar pull, laden/unladen		N	_		
Per	5.8	Max. gradeability, laden/unladen		%	15/15		
	5.10	Service brake			Hydraulic		
Electric-engine	5.11	Parking brake			Mechanical		
	6.1	Drive motor rating S2 60 min		kW	30		
	6.2	Lift motor rating at S3 15%		kW	24X2		
	6.4	Battery voltage/nominal capacity		V/Ah	80/820		
_ <u>⊞</u>	6.5	Battery weight		kg			
uo E	8.1	Type of drive control			AC		
Addition data	10.5	Steering design			Hydraulic		
₹	10.7	Sound pressure level at the driver's ear		dB(A)	<u> </u>		

If there are improvements of technical parameters or configurations, no further notice will be given. The diagram shown may contain non-standard configurations.



RATED CAPACITIES AND LOAD CENTERES GRAPH



LOAD CENTRE POSITION (mm)

Mast option:

	Lift height (h3)	Height, Mast			Height,Free lift(h2)	
Mast types		Height, mast lowered(h1)	Height, mast extended(h4)		No backrest	With backrest
			No backrest	Withbackrest	NO DACKIEST	With backlest
	mm	mm	mm	mm	mm	mm
	3000	2920	4310		210	210
	3300	3070	4610	—	210	210
	3500	3170	4810		210	210
2-Standard Mast	4000	3470	5360	—	210	210
	4500	3720	5860		210	210
	5000	3970	6360	—	210	210
	5500	4270	6910		210	210
3-Free Mast	4500	2900	5875		1580	1580
	4800	3000	6175		1680	1680
	5000	3065	6375		1745	1745
	6000	3455	7375		2135	2135

Option:

No.	Optional items	EFL1002
1.1	Fork dimension	∘150*75*1520∘150*75*2000•160*80*1520∘160*80*1820∘160*85*2000∘160*85*2440
1.4	Fork carriage width	●2138mm⊙Yes and can be customized
1.5	Fork carriage height	●1045mm⊙Yes and can be customized
2.5	Front wheel material	●Pneumatic○solid○No-marking solid
2.6	Rear wheel material	●Pneumatic○solid○No-marking solid
2.7	Battery capacity	●80V820AH○80V1230AH
2.8	Charger	●80V200A ○80V130A+80V130A ○80V200A+80V200A
2.9	Battery indicator	●With time
2.10	Seat type	•Suspension
2.11	Attachments	●Fork positioner ∘Side shift+fork positioner
2.13	Traction pin	∙Yes
2.14	Electrostatic chain	∙Yes
3.5	Front lamp	●LED
3.6	Rear lamp	∙No∘LED
3.7	Warning lamp	∙Yes
3.8	Steering lamp	∙Yes
3.9	Blue lamp	●No∘2 front∘1 rear∘2 front+1 rear
3.10	Area warning lamp	No∘1 left, 1 right (Red)
3.11	Rearview mirror	2 rearview mirror
3.12	Hummer	•Yes
3.17	OPS system	∙Yes
3.23	Telematics	•Yes
4.3	Cabin	No∘Basic half cabin∘upgraded half cabin∘Full cabin
4.9	Heater	No∘Yes and not customized
lote: • sta	ndard ∘ option — NA	